**Composite Materials and Engineering**, *Vol. 1, No. 1 (2019) 1-19* DOI: https://doi.org/10.12989/cme.2019.1.1.001

# On buckling behavior of thick advanced composite sandwich plates

Abdelouahed Tounsi<sup>\*1, 2</sup>, Hassen Ait Atmane<sup>2, 3</sup>, Mokhtar Khiloun<sup>2, 4</sup>, Mohamed Sekkal<sup>2</sup>, Ouahiba Taleb<sup>5, 6</sup> and Abdelmoumen Anis Bousahla<sup>7, 8</sup>

 <sup>1</sup>Department of Civil and Environmental Engineering, King Fahd University of Petroleum & Minerals, 31261 Dhahran, Eastern Province, Saudi Arabia
 <sup>2</sup>Material and Hydrology Laboratory, University of Sidi Bel Abbes, Faculty of Technology, Civil Engineering Department, Algeria
 <sup>3</sup>Département de génie civil, Faculté de génie civil et d'architecture, Univesité Hassiba Benbouali de Chlef, Algérie
 <sup>4</sup>Département de Génie Civil, Faculté des Sciences Appliquées, Université Ibn Khaldoun, Tiaret, Algérie.
 <sup>5</sup>University Mustapha Stambouli of Mascara, Department of Civil Engineering, Mascara, Algeria
 <sup>6</sup>Laboratoire des Sciences et Techniques de l'Eau, University Mustapha Stambouli of Mascara, Mascara, Algeria
 <sup>7</sup>Laboratoire de Modélisation et Simulation Multi-échelle, Département de Physique, Faculté des Sciences Exactes, Département de Physique, Université de Sidi Bel Abbés, Algeria.
 <sup>8</sup>Centre Universitaire Ahmed Zabana de Relizane, Algérie

(Received March 12, 2019, Revised April 23, 2019, Accepted April 25, 2019)

**Abstract.** In this work, a novel higher-order shear deformation theory (HSDT) is presented for buckling analysis of functionally graded plates. The present theory accounts for both shear deformation and thickness stretching effects by a parabolic variation of all displacements across the thickness, and satisfies the stress-free boundary conditions on the upper and lower surfaces of the plate without requiring any shear correction factor. The number of independent unknowns of this theory is four, as against five in other shear deformation theories. Unlike the conventional HSDT, the present one has a new displacement field which introduces undetermined integral variables. The material properties of the faces of sandwich plate are assumed to vary according to a power law distribution in terms of the volume fractions of the constituents. The core layer is made of an isotropic ceramic material. The governing equations are obtained by the principle of virtual work. Analytical solutions for the buckling analyses are solved for simply supported sandwich plate. Numerical examples are given to show the effects of varying gradients, thickness stretching, and thickness to length ratios on the critical buckling loads of functionally graded sandwich plate.

**Keywords:** functionally graded plates; refined plate theory; buckling analysis; stretching effects

## 1. Introduction and literature review

Functionally graduated plates (FGM) are widely used in various topics of engineering such as mechanics, aerospace, chemistry, electricity, etc (Avcar 2019, Shahsavari *et al.* 2018, Faleh *et al.* 

http://www.techno-press.org/?journal=cme&subpage=7

<sup>\*</sup>Corresponding author, Professor, E-mail: tou\_abdel@yahoo.com

Copyright © 2019 Techno-Press, Ltd.

2018, Abualnour et al. 2018, Avcar and Mohammed 2018, Mouli *et al.* 2018, Kar *et al.* 2017, Kar and Panda 2016 and 2017, Kar *et al.* 2016, Akbas 2015, Kar and Panda 2015, Behravan Rad 2015, Avcar 2015 and 2016, Ahmed 2014). The advantages of FGM structures have a high thermal resistance and a gradual change in material characteristics along the chosen direction, like thickness, for example. For the design of FGM plates for application in a high temperature environment, thermomechanical stresses and deflections are important parameters to consider.

The study of plates designed with this type of material requires more precise theories to predict their response. Shear deformation has a significant effect on functional gradient plate responses; shear deformation theories are used to account for the effects of warping for thick plates. These theories include the first-order shear deformation theory (FSDT), which accounts for the shear deformation effect represented by a linear variation in plane displacements across the thickness, and verifies the null conditions of transverse shear stresses on the plane. The upper and lower surfaces of the plate, a shear correction factor that depends on many parameters is required to correct the error due to a constant shear stress assumption across the thickness (Belifa *et al.* 2016, Semmah *et al.* 2014, Benzair *et al.* 2008).

The higher order shear deformation theories (HSDT) that account for shear deformation effects, and satisfy the nullity of transverse shear stresses on the upper and lower surfaces of the plate; which leads to the no need for a correction factor (Berrabah *et al.* 2013, Panda and Katariya 2015, Katariya and Panda 2016); these theories are proposed assuming higher order variations of inplane displacements (Reddy 2000, Xiang et al. 2011; Kolahchi *et al.* 2015, Aldousari 2016) or both in plane and transversal displacements across the thickness (Matsunaga 2008, Chen *et al.* 2009, Reddy 2011, Akavci 2016).

The use of sandwich structures offers great potential for large civil infrastructure projects, such as industrial buildings and vehicular bridges. In recent years, the functionally graded materials (FGMs) are taken into account in the sandwich structure industries (Mehar *et al.* 2017, Katariya *et al.* 2017a, Abdelaziz *et al.* 2017, Mehar and Panda 2018, Belabed *et al.* 2018, Katariya *et al.* 2018, Sharma *et al.* 2018, Dash *et al.* 2018 and 2019, Mehar *et al.* 2019).

Two categories of FG sandwich structures commonly exist: homogeneous face sheet with FGcore and FG face sheet with homogeneous core. For the case of homogeneous core, the soft core is commonly employed because of the light weight and high bending stiffness in the structural design. The homogeneous hardcore is also used in other fields such as control or in the thermal environments. These two categories of FG sandwich structures are widely used in various problems such as vibration, bending or buckling. For functional materials, the theory of plane elasticity has made great progress for both plates and beams. However, for FG sandwich structures, related studies are so limited.

Zenkour and Sobhy (2010) investigated the thermal buckling of various types of FG sandwich plate using sinusoidal shear deformation plate theory. An investigation of bending response of a simply supported FGM viscoelastic sandwich beam with elastic core resting on Pasternak's elastic foundations was presented by Zenkour *et al.* (2010). Bhangale and Ganesan (2006) studied vibration and buckling analysis of a FG sandwich beam having constrained viscoelastic layer in thermal environment by using finite element formulation.

Bui *et al.* (2013) investigated transient responses and natural frequencies of sandwich beams with inhomogeneous FG core using a truly mesh free radial point interpolation method. Sobhy (2013) studied the vibration and buckling behavior of exponentially graded material sandwich plate resting on elastic foundations under various boundary conditions. Swaminathan and Naveenkumar (2014) presented some higher order refined computational models for the stability

analysis of FGM plates. Ait Yahia *et al.* (2015) studied wave propagation in order to compare different shear theories and porosities solution in FG plates. Ait Atmane *et al.* (2015) studied a computational shear displacement model for vibrational analysis of functionally graded beams with porosities. Beldjelili *et al.* (2016) analyzed the hygro-thermo-mechanical bending response of S-FGM plates resting on variable elastic foundations using a four-variable trigonometric plate theory. Bouderba *et al.* (2016) studied the thermal stability of FG sandwich plates using a simple shear deformation theory. Becheri *et al.* (2016) analyzed the buckling of symmetrically laminated plates using nth-order shear deformation theory with curvature effects. Houari *et al.* (2016) presented a new simple three-unknown sinusoidal shear deformation theory for FG plates. Benbakhti *et al.* (2016) proposed an analytical formulation of the static thermomechanical problem of functionally graduated sandwich plates by employing a new type of quasi-3D plate shear deformation theory, with the addition of the integral term in the displacement field which leads to a reduction in the number of variables and governing equations. Benadoudada *et al.* (2017) studied wave propagation in order to understand the dispersive law and porosities solution in FG beams.

A large application of the thickness stretching effect in FG plates has been proved in the study of Carrera *et al.* (2011). Bennai *et al.* (2015) used a new higher-order shear and normal deformation theory for buckling, bending and vibration of functionally graded sandwich beams; Ait Atmane *et al.* (2017) studied the effect of thickness stretching and porosity on mechanical response of a functionally graded beams resting on elastic foundations. This effect has an important role in thick FG plates and beams; it was taken into account by (Hebali *et al.* 2014, Belabed *et al.* 2014, Hamidi *et al.* 2015, Larbi Chaht *et al.* 2015, Bourada *et al.* 2015, Draiche *et al.* 2016, Bennoun *et al.* 2016, Benahmed *et al.* 2017, Sekkal *et al.* 2017, Bouafia *et al.* 2017, Katariya *et al.* 2017b, Benchohra *et al.* 2018, Karami *et al.* 2018, Khiloun *et al.* 2019, Zaoui *et al.* 2019).

In this work, a new four-variable plate theory is developed to investigate the buckling of sandwich plates by introducing the thickness stretching effect of FGM plates. In the present theory, the displacement field introduces undetermined integral variables. As the plate is supposed to be isotropic at any point in its volume, with a Young's modulus varying through the thickness according to a power law as a function of the volume fraction of the constituents of the plate, whereas, the Poisson's ratio is assumed to be constant.

Equilibrium equations for FGM sandwich plates are obtained using the virtual works principle. The analytical relationships of the plate are obtained using Navier's solutions.

Numerical results for uni-axial and bi-axial critical buckling loads have been studied and presented to illustrate the accuracy and efficiency of the quasi-3D theory model by comparing the results obtained with those determined by the TSDPT and SSDPT theories of Zenkour (2005), Neves *et al.* (2012), and Mahmoud and Tounsi (2017).

## 2. Theory and formulation for functionally graded sandwich plate

#### 2.1 Problem formulation

In this work, a rectangular sandwich plate of length a, width b and thickness h is considered. The coordinate system is chosen such that the x-y plane coincides with the mid-plane of the plate ( $z \in [-h/2, +h/2]$ ). The core of the sandwich plate is made of a ceramic material and skins are consisting of FGM within the thickness direction. In the lower skin, a mixture of

Abdelouahed Tounsi et al.

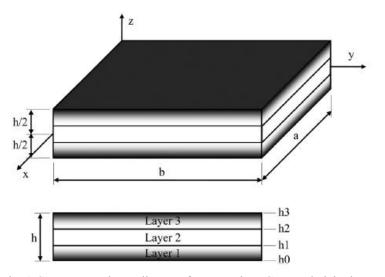


Fig. 1 Geometry and coordinates of rectangular FGM sandwich plate

ceramics and metals is changing from pure metal  $(z = h_0 = -h/2)$  to pure ceramic while the top skin face changes continuously from pure ceramic surface to pure metal surface  $(z = h_3 = +h/2)$  as shown in Fig. 1. A simple power law in terms of the volume fraction of the ceramic phase is considered:

$$V^{(1)} = \left(\frac{z - h_0}{h_1 - h_0}\right)^k, \ z \in [h_0, h_1]$$
(1a)

$$V^{(2)} = 1,$$
  $z \in [h_1, h_2]$  (1b)

$$V^{(3)} = \left(\frac{z - h_3}{h_2 - h_3}\right)^k, \ z \in [h_2, h_3]$$
(1c)

where  $V^{(n)}$ , (n = 1,2,3) denotes the volume fraction function of layer n; k is the volume fraction index  $(0 \le k \le +\infty)$ , which dictates the material variation profile through the height of plate. The effective material properties, like Young's modulus E, Poisson's ratio v, and mass density  $\rho$ , then can be expressed by the rule of mixture Zenkour (2010), Bourada *et al.* (2012) as follows:

$$P^{(n)}(z) = P_2 + (P_1 - P_2)V^{(n)}$$
<sup>(2)</sup>

where  $P^{(n)}$  is the effective material property of FGM of layer n. Where,  $P_1$  and  $P_2$  are the properties of the top and bottom faces of layer 1, respectively, and vice versa for layer 3 depending on the volume fraction  $V^{(n)}$ , (n = 1, 2, 3). For simplicity, Poisson's ratio of plate is assumed to be

constant in this study for that the effect of Poisson's ratio on the deformation is much less than that of Young's modulus Dellal and Erdogan (1983).

## 2.2 Kinematics and Elastic stress-strain relations

The displacement field of the present theory is formulated based on the following hypotheses: (1) The transverse deflection is superposed into three parts namely: bending, shear and stretching components; (2) the in-plane displacements are superposed also into three parts namely: extension, bending and shear components; (3) the bending components of the in-plane displacements are identical to those used in the classical plate theory (CPT); and (4) the shear parts of the in-plane displacements lead to the hyperbolic variations of shear strains as well as the shear stresses across the thickness of the plate in such a way that the shear stresses becomes zero on the top and bottom surfaces of the plate. Based on these assumptions, the following displacement field relations can be obtained

$$u(x, y, z, t) = u_0(x, y, t) - z \frac{\partial w_0}{\partial x} + k_1 f(z) \int \theta(x, y, t) dx$$
(3a)

$$v(x, y, z, t) = v_0(x, y, t) - z \frac{\partial w_0}{\partial y} + k_2 f(z) \int \theta(x, y, t) \, dy$$
(3b)

$$w(x, y, z, t) = w_0(x, y, t) + g(z)\theta(x, y)$$
(3c)

The coefficients  $k_1$  and  $k_2$  depends on the geometry. It can be seen that the kinematic in Eq. (3) introduces only four unknowns  $(u_0, v_0, w_0 \text{ and } \theta)$ .

In this study, the present HSDT is obtained by setting:

$$f(z) = z - \frac{1}{\left[\cosh(\pi/2) - 1\right]} \left(\frac{h}{\pi} \sinh\left(\frac{\pi}{h}z\right) - z\right) \qquad \qquad g(z) = \frac{df(z)}{dz} \tag{4}$$

The strain-displacement expressions, based on this formulation, are given as follows:

$$\begin{cases} \varepsilon_{x} \\ \varepsilon_{y} \\ \gamma_{xy} \end{cases} = \begin{cases} \varepsilon_{x}^{0} \\ \varepsilon_{y}^{0} \\ \gamma_{xy}^{0} \end{cases} + z \begin{cases} k_{x}^{b} \\ k_{y}^{b} \\ k_{xy}^{b} \end{cases} + f(z) \begin{cases} k_{x}^{s} \\ k_{y}^{s} \\ k_{xy}^{s} \end{cases}$$
(5a)

$$\begin{cases} \gamma_{yz} \\ \gamma_{xz} \end{cases} = f'(z) \begin{cases} \gamma_{yz}^{0} \\ \gamma_{xz}^{0} \end{cases} + g(z) \begin{cases} \gamma_{yz}^{1} \\ \gamma_{xz}^{1} \end{cases}, \tag{5b}$$

$$\varepsilon_z = g'(z) \varepsilon_z^0 \tag{5c}$$

where

and

$$g'(z) = \frac{dg(z)}{dz}$$
(6b)

The integrals presented in the above equations shall be resolved by a Navier type method and can be expressed as follows:

$$\frac{\partial}{\partial y}\int\theta\,dx = A'\frac{\partial^2\theta}{\partial x\partial y}, \quad \frac{\partial}{\partial x}\int\theta\,dy = B'\frac{\partial^2\theta}{\partial x\partial y}, \quad \int\theta\,dx = A'\frac{\partial\theta}{\partial x}, \quad \int\theta\,dy = B'\frac{\partial\theta}{\partial y} \tag{7}$$

where the coefficients A' and B' are considered according to the type of solution employed, in this case via Navier method. Therefore, A', B',  $k_1$  and  $k_2$  are expressed as follows:

$$A' = -\frac{1}{\alpha^2}, \quad B' = -\frac{1}{\beta^2}, \quad k_1 = -\alpha^2, \quad k_2 = -\beta^2$$
(8)

where  $\alpha$  and  $\beta$  are defined in expression (23).

The linear constitutive relations are given below:

$$\begin{cases} \sigma_{x} \\ \sigma_{y} \\ \sigma_{z} \\ \tau_{xy} \\ \tau_{xz} \\ \tau_{yz} \end{cases} = \begin{bmatrix} C_{11} & C_{12} & C_{13} & 0 & 0 & 0 \\ C_{12} & C_{22} & C_{23} & 0 & 0 & 0 \\ C_{13} & C_{23} & C_{33} & 0 & 0 & 0 \\ 0 & 0 & 0 & C_{66} & 0 & 0 \\ 0 & 0 & 0 & 0 & C_{55} & 0 \\ 0 & 0 & 0 & 0 & 0 & C_{44} \end{bmatrix} \begin{bmatrix} \varepsilon_{x} \\ \varepsilon_{y} \\ \varepsilon_{z} \\ \gamma_{xy} \\ \gamma_{xz} \\ \gamma_{yz} \end{bmatrix}$$
(9)

where  $C_{ij}$  are the three-dimensional elastic constants defined by

$$C_{11} = C_{22} = C_{33} = \frac{(1-\nu)E(z)}{(1-2\nu)(1+\nu)},$$
(10a)

$$C_{12} = C_{13} = C_{23} = \frac{\nu E(z)}{(1 - 2\nu)(1 + \nu)},$$
 (10b)

$$C_{44} = C_{55} = C_{66} = \frac{E(z)}{2(1+\nu)},$$
 (10c)

## 2.3 Governing Equations

Hamilton's principle is herein employed to deduce the equations of motion (Bouazza *et al.* 2016 and 2018, Bellifa *et al.* 2017, Attia *et al.* 2018, Bakhadda *et al.* 2018, Bourada *et al.* 2018 and 2019):

$$0 = \int_{0}^{t} (\delta U + \delta V) dt$$
(11)

Where  $\delta U$  is the variation of strain energy;  $\delta V$  is the variation of the external work done by external load applied to the plate.

The variation of strain energy of the plate is expressed by

$$\delta U = \int_{V} \left[ \sigma_{x} \delta \varepsilon_{x} + \sigma_{y} \delta \varepsilon_{y} + \sigma_{z} \delta \varepsilon_{z} + \tau_{xy} \delta \gamma_{xy} + \tau_{yz} \delta \gamma_{yz} + \tau_{xz} \delta \gamma_{xz} \right] dV$$
  
$$= \int_{\Omega} \left[ N_{x} \delta \varepsilon_{x}^{0} + N_{y} \delta \varepsilon_{y}^{0} + N_{z} \delta \varepsilon_{z}^{0} + N_{xy} \delta \gamma_{xy}^{0} + M_{x}^{b} \delta k_{x}^{b} + M_{y}^{b} \delta k_{y}^{b} + M_{xy}^{b} \delta k_{xy}^{b} + M_{xy}^{b} \delta$$

where  $\Omega$  is the top surface and the stress resultants N, M, S and Q are defined by

$$(N_i, M_i^b, M_i^s) = \int_{-h/2}^{h/2} (1, z, f) \sigma_i dz \quad (i = x, y, xy) \quad N_z = \int_{-h/2}^{h/2} g'(z) \sigma_z dz$$
(13a)

and

$$\left(S_{xz}^{s}, S_{yz}^{s}\right) = \int_{-h/2}^{h/2} g\left(\tau_{xz}, \tau_{yz}\right) dz \quad \left(Q_{xz}^{s}, Q_{yz}^{s}\right) = \int_{-h/2}^{h/2} f'\left(\tau_{xz}, \tau_{yz}\right) dz \quad (13b)$$

The variation of the external work can be written as

$$\delta V = -\int_{A} \overline{N} \delta w dA \tag{14}$$

with

$$\overline{N} = \left[ N_x^0 \frac{\partial^2 w}{\partial x^2} + 2N_{xy}^0 \frac{\partial^2 w}{\partial x \partial y} + N_y^0 \frac{\partial^2 w}{\partial y^2} \right]$$
(15)

Where  $(N_x^0, N_y^0, N_{xy}^0)$  are in-plane applied loads. By substituting Eqs. (12) and (14) into Eq. (11), the following can be derived:

$$\delta u_{0}: \frac{\partial N_{x}}{\partial x} + \frac{\partial N_{xy}}{\partial y} = 0$$
  

$$\delta v_{0}: \frac{\partial N_{xy}}{\partial x} + \frac{\partial N_{y}}{\partial y} = 0$$
  

$$\delta w_{0}: \frac{\partial^{2} M_{x}}{\partial x^{2}} + 2 \frac{\partial^{2} M_{xy}}{\partial x \partial y} + \frac{\partial^{2} M_{y}}{\partial y^{2}} + N_{x}^{0} \frac{\partial^{2} w}{\partial x^{2}} + 2 N_{xy}^{0} \frac{\partial^{2} w}{\partial x \partial y} + N_{y}^{0} \frac{\partial^{2} w}{\partial y^{2}} = 0$$
  

$$\delta \theta: -k_{1}A' \frac{\partial^{2} S_{x}}{\partial x^{2}} - k_{2}B' \frac{\partial^{2} S_{y}}{\partial y^{2}} - (k_{1}A' + k_{2}B') \frac{\partial^{2} S_{xy}}{\partial x \partial y} + k_{1}A' \frac{\partial R_{xz}}{\partial x} + k_{2}B' \frac{\partial R_{yz}}{\partial y}$$
  

$$+g(0) \left( N_{x}^{0} \frac{\partial^{2} w}{\partial x^{2}} + 2 N_{xy}^{0} \frac{\partial^{2} w}{\partial x \partial y} + N_{y}^{0} \frac{\partial^{2} w}{\partial y^{2}} \right) = 0$$
(16)

Substituting Eq. (5) into Eq. (9) and the subsequent results into Eqs. (13), the stress resultants are obtained in terms of strains as following compact form:

$$\begin{cases}
N \\
M^{b} \\
M^{s}
\end{cases} = \begin{bmatrix}
A & B & B^{s} \\
B & D & D^{s} \\
B^{s} & D^{s} & H^{s}
\end{bmatrix}
\begin{cases}
\varepsilon \\
k^{b} \\
k^{s}
\end{cases} + \varepsilon^{0} \begin{cases}
L \\
L^{a} \\
R
\end{cases}, \quad \begin{cases}
Q \\
S
\end{cases} = \begin{bmatrix}
F^{s} & X^{s} \\
X^{s} & A^{s}
\end{bmatrix}
\begin{cases}
\gamma^{0} \\
\gamma^{1}
\end{cases}$$
(17a)

$$N_{z} = L(\varepsilon_{x}^{0} + \varepsilon_{y}^{0}) + L^{a}(k_{x}^{b} + k_{y}^{b}) + R(k_{x}^{s} + k_{y}^{s}) + R^{a}\varepsilon_{z}^{0}$$
(17b)

in which

$$N = \{N_{x}, N_{y}, N_{xy}\}^{t} \qquad M^{b} = \{M_{x}^{b}, M_{y}^{b}, M_{xy}^{b}\}^{t} \qquad M^{s} = \{M_{x}^{s}, M_{y}^{s}, M_{xy}^{s}\}^{t}$$
(18a)  
$$\varepsilon = \{\varepsilon^{0}, \varepsilon^{0}, \gamma^{0}\}^{t} \qquad k^{b} = \{k^{b}, k^{b}, k^{b}\}^{t} \qquad k^{s} = \{k^{s}, k^{s}, k^{s}\}^{t}$$
(18b)

$$\boldsymbol{\varepsilon} = \left\{ \boldsymbol{\varepsilon}_{x}^{0}, \boldsymbol{\varepsilon}_{y}^{0}, \boldsymbol{\gamma}_{xy}^{0} \right\}^{t} \qquad \boldsymbol{k}^{b} = \left\{ \boldsymbol{k}_{x}^{b}, \boldsymbol{k}_{y}^{b}, \boldsymbol{k}_{xy}^{b} \right\}^{t} \qquad \boldsymbol{k}^{s} = \left\{ \boldsymbol{k}_{x}^{s}, \boldsymbol{k}_{y}^{s}, \boldsymbol{k}_{xy}^{s} \right\}^{t}$$
(18b)

$$A = \begin{bmatrix} A_{11} & A_{12} & 0 \\ A_{12} & A_{22} & 0 \\ 0 & 0 & A_{66} \end{bmatrix}, \quad B = \begin{bmatrix} B_{11} & B_{12} & 0 \\ B_{12} & B_{22} & 0 \\ 0 & 0 & B_{66} \end{bmatrix}, \quad D = \begin{bmatrix} D_{11} & D_{12} & 0 \\ D_{12} & D_{22} & 0 \\ 0 & 0 & D_{66} \end{bmatrix}, \quad (18c)$$

$$B^{s} = \begin{bmatrix} B_{11}^{s} & B_{12}^{s} & 0 \\ B_{12}^{s} & B_{22}^{s} & 0 \\ 0 & 0 & B_{66}^{s} \end{bmatrix}, \quad D^{s} = \begin{bmatrix} D_{11}^{s} & D_{12}^{s} & 0 \\ D_{12}^{s} & D_{22}^{s} & 0 \\ 0 & 0 & D_{66}^{s} \end{bmatrix}, \quad H^{s} = \begin{bmatrix} H_{11}^{s} & H_{12}^{s} & 0 \\ H_{12}^{s} & H_{22}^{s} & 0 \\ 0 & 0 & H_{66}^{s} \end{bmatrix}$$
(18d)

On buckling behavior of thick advanced composite sandwich plates

$$Q = \{Q_{xz}^{s}, Q_{yz}^{s}\}^{t} \quad S = \{S_{xz}^{s}, S_{yz}^{s}\}^{t} \quad \gamma^{0} = \{\gamma_{xz}^{0}, \gamma_{yz}^{0}\}^{t} \quad \gamma^{1} = \{\gamma_{xz}^{1}, \gamma_{yz}^{1}\}^{t}$$
(18e)

$$F^{s} = \begin{bmatrix} F_{55}^{s} & 0\\ 0 & F_{44}^{s} \end{bmatrix}, X^{s} = \begin{bmatrix} X_{55}^{s} & 0\\ 0 & X_{44}^{s} \end{bmatrix}, A^{s} = \begin{bmatrix} A_{55}^{s} & 0\\ 0 & A_{44}^{s} \end{bmatrix}$$
(18f)

$$\begin{cases}
L \\
L^{a} \\
R \\
R^{a}
\end{cases} = \int_{z} \lambda(z) \begin{cases}
1 \\
z \\
f(z) \\
g'(z) \frac{1-\nu}{\nu}
\end{cases} g'(z) dz$$
(18g)

and stiffness components are given as:

$$\begin{cases} A_{11} & B_{11} & D_{11} & B_{11}^{s} & D_{11}^{s} & H_{11}^{s} \\ A_{12} & B_{12} & D_{12} & B_{12}^{s} & D_{12}^{s} & H_{12}^{s} \\ A_{66} & B_{66} & D_{66} & B_{66}^{s} & D_{66}^{s} & H_{66}^{s} \end{cases} = \int_{z}^{z} \lambda(z) (1, z, z^{2}, f(z), z f(z), f^{2}(z)) \left\{ \frac{1-\nu}{\nu} \\ 1 \\ \frac{1-2\nu}{2\nu} \\ \frac{1}{2\nu} \right\} dz$$
(19a)

$$(A_{22}, B_{22}, D_{22}, B_{22}^s, D_{22}^s, H_{22}^s) = (A_{11}, B_{11}, D_{11}, B_{11}^s, D_{11}^s, H_{11}^s)$$
 (19b)

$$\left(F_{44}^{s}, X_{44}^{s}, A_{44}^{s}\right) = \int_{-h/2}^{h/2} \frac{E(z)}{2(1+\nu)} \left([f'(z)]^{2}, f'(z)g(z), g^{2}(z)\right) dz$$
(19c)

$$(F_{55}^{s}, X_{55}^{s}, A_{55}^{s}) = (F_{44}^{s}, X_{44}^{s}, A_{44}^{s})$$
 (19d)

By substituting Eq. (18) into Eq. (16), the equations of motion can be expressed in terms of displacements  $\begin{pmatrix} u_0 & v_0 & w_0 \\ 0 & w_0 & \theta \end{pmatrix}$  and the appropriate equations take the form:

$$A_{11}d_{11}u_0 + A_{66}d_{22}u_0 + (A_{12} + A_{66})d_{12}v_0 - B_{11}d_{111}w_0 - (B_{12} + 2B_{66})d_{122}w_0 + (B_{66}^s(k_1A' + k_2B') + B_{12}^sk_2B')d_{122}\theta + B_{11}^sk_1A'd_{111}\theta + Ld_1\theta = 0,$$
(20a)

$$A_{22} d_{22} v_0 + A_{66} d_{11} v_0 + (A_{12} + A_{66}) d_{12} u_0 - B_{22} d_{222} w_0 - (B_{12} + 2B_{66}) d_{112} w_0 + (B_{66}^s (k_1 A' + k_2 B') + B_{12}^s k_1 A') d_{112} \theta + B_{22}^s k_2 B' d_{222} \theta + L d_2 \theta = 0,$$
(20b)

Abdelouahed Tounsi et al.

$$B_{11} d_{111} u_0 + (B_{12} + 2B_{66}) d_{122} u_0 + (B_{12} + 2B_{66}) d_{112} v_0 + B_{22} d_{222} v_0 - D_{11} d_{1111} w_0$$
  
-2( $D_{12} + 2D_{66}$ )  $d_{1122} w_0 - D_{22} d_{2222} w_0 + D_{11}^s k_1 A' d_{1111} \theta + ((D_{12}^s + 2D_{66}^s) (k_1 A' + k_2 B')) d_{1122} \theta$  (20c)  
+  $D_{22}^s k_2 B' d_{2222} \theta + L^a (d_{11} \theta + d_{22} \theta) + N_x^0 d_{11} w + 2 N_{xy}^0 d_{12} w + N_y^0 d_{22} w = 0$ ,

$$-k_{1}A'B_{11}^{s}d_{111}u_{0} - (B_{12}^{s}k_{2}B' + B_{66}^{s}(k_{1}A' + k_{2}B'))d_{122}u_{0} - (B_{12}^{s}k_{1}A' + B_{66}^{s}(k_{1}A' + k_{2}B'))d_{112}v_{0} - B_{22}^{s}k_{2}B'd_{222}v_{0} + D_{11}^{s}k_{1}A'd_{1111}w_{0} + ((D_{12}^{s} + 2D_{66}^{s})(k_{1}A' + k_{2}B'))d_{1122}w_{0} + D_{22}^{s}k_{2}B'd_{2222}w_{0} - H_{11}^{s}(k_{1}A')^{2}d_{111}\theta - H_{22}^{s}(k_{2}B')^{2}d_{2222}\theta - (2H_{12}^{s}k_{1}k_{2}A'B' + (k_{1}A' + k_{2}B')^{2}H_{66}^{s})d_{1122}\theta + ((k_{1}A')^{2}F_{55}^{s} + 2k_{1}A'X_{55}^{s} + A_{55}^{s})d_{11}\theta$$
(20d)  
+  $((k_{2}B')^{2}F_{44}^{s} + 2k_{2}B'X_{44}^{s} + A_{44}^{s})d_{22}\theta - 2R(k_{1}A'd_{11}\theta + k_{2}B'd_{22}\theta) - L(d_{1}u_{0} + d_{2}v_{0}) + L^{a}(d_{11}w_{0} + d_{22}w_{0}) - R^{a}\theta + g(0)(N_{x}^{0}d_{11}w + 2N_{xy}^{0}d_{12}w + N_{y}^{0}d_{22}w) = 0$ 

where  $d_{ij}$ ,  $d_{ijl}$  and  $d_{ijlm}$  are the following differential operators:

$$d_{ij} = \frac{\partial^2}{\partial x_i \partial x_j}, \quad d_{ijl} = \frac{\partial^3}{\partial x_i \partial x_j \partial x_l}, \quad d_{ijlm} = \frac{\partial^4}{\partial x_i \partial x_j \partial x_l \partial x_m}, \quad d_i = \frac{\partial}{\partial x_i}, \quad (i, j, l, m = 1, 2).$$
(21)

## 3. Analytical solutions

The Navier solution procedure is employed to determine the analytical solutions for which the displacement variables are expressed as product of arbitrary parameters and known trigonometric functions to respect the equations of motion and boundary conditions.

$$\begin{cases} u_{0} \\ v_{0} \\ w_{0} \\ \theta \end{cases} = \sum_{m=1}^{\infty} \sum_{n=1}^{\infty} \begin{cases} U_{mn} e^{i\omega t} \cos(\alpha x) \sin(\beta y) \\ V_{mn} e^{i\omega t} \sin(\alpha x) \cos(\beta y) \\ W_{mn} e^{i\omega t} \sin(\alpha x) \sin(\beta y) \\ X_{mn} e^{i\omega t} \sin(\alpha x) \sin(\beta y) \end{cases}$$
(22)

where  $\omega$  is the frequency of free vibration of the plate,  $\sqrt{i} = -1$  the imaginary unit. with

$$\alpha = m\pi / a \text{ and } \beta = n\pi / b \tag{23}$$

Considering that the plate is subjected to in-plane compressive forces of form:  $N_x^0 = -N_0$ ,  $N_y^0 = -\gamma N_0$ ,  $N_{xy}^0 = 0$ ,  $\gamma = N_y^0 / N_x^0$  (here  $\gamma$  are non-dimensional load parameter). Substituting Eq. (22) into Eq. (20), the following problem is obtained:

$$\begin{pmatrix} \begin{bmatrix} S_{11} & S_{12} & S_{13} & S_{14} \\ S_{12} & S_{22} & S_{23} & S_{24} \\ S_{13} & S_{23} & S_{33}+k & S_{34}+g(0)k \\ S_{14} & S_{24} & S_{34}+g(0)k & S_{44}+\left[g(0)\right]^2 k \end{bmatrix} \begin{pmatrix} U_{mn} \\ V_{mn} \\ W_{mn} \\ X_{mn} \end{pmatrix} = \begin{cases} 0 \\ 0 \\ 0 \\ 0 \end{cases}$$
(24)

Where

$$\begin{split} S_{11} &= A_{11}\alpha^{2} + A_{66}\beta^{2}, \quad S_{12} = \alpha\beta \left(A_{12} + A_{66}\right), \\ S_{13} &= -\alpha \left(B_{11}\alpha^{2} + (B_{12} + 2B_{66})\beta^{2}\right) \\ S_{14} &= \alpha \left((k_{2}B'B_{12}^{s} + (k_{1}A' + k_{2}B')B_{66}^{s})\beta^{2} + k_{1}A'B_{11}^{s}\alpha^{2} - L\right), \\ S_{22} &= A_{66}\alpha^{2} + A_{22}\beta^{2} \\ S_{23} &= -\beta \left(B_{22}\beta^{2} + (B_{12} + 2B_{66})\alpha^{2}\right) \\ S_{24} &= \beta \left((k_{1}A'B_{12}^{s} + (k_{1}A' + k_{2}B')B_{66}^{s})\alpha^{2} + k_{2}B'B_{22}^{s}\beta^{2} - L\right), \\ S_{33} &= D_{11}\alpha^{4} + 2(D_{12} + 2D_{66})\alpha^{2}\beta^{2} + D_{22}\beta^{4}, \\ k &= -N_{0}\left(\alpha^{2} + \gamma\beta^{2}\right) \\ S_{34} &= -D_{11}^{s}k_{1}A'\alpha^{4} - \left[(D_{12}^{s} + 2D_{66}^{s})(k_{1}A' + k_{2}B')\right]\alpha^{2}\beta^{2} - k_{2}B'D_{22}^{s}\beta^{4} + L^{a}\left(\alpha^{2} + \beta^{2}\right) \\ S_{44} &= H_{11}^{s}(k_{1}A')^{2}\alpha^{4} + H_{22}^{s}(k_{2}B')^{2}\beta^{4} \\ &+ \left[(2k_{1}k_{2}A'B')H_{12}^{s} + (k_{1}A' + k_{2}B')^{2}H_{66}^{s}\right]\alpha^{2}\beta^{2} \\ &+ \left[(k_{1}A')^{2}F_{55}^{s} + 2k_{1}A'X_{55}^{s} + A_{55}^{s}\right]\alpha^{2} \\ &+ \left[(k_{2}B')^{2}F_{44}^{s} + 2k_{2}B'X_{44}^{s} + A_{44}^{s}\right]\beta^{2} - 2R(k_{1}A'\alpha^{2} + k_{2}B'\beta^{2}) + R^{a} \end{split}$$

The critical buckling loads ( $N_{cr}$ ) can be obtained from the stability problem in Eq. (24).

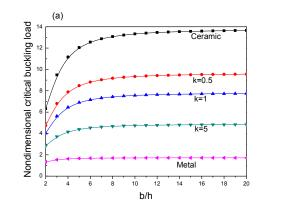
## 4. Numerical results and discussions

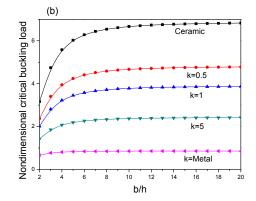
In this section, various numerical examples solved are described and discussed for establishing the efficiency and the accuracy of the present theory for the buckling analysis of FGM sandwich plates. For all the problems a simply supported (diaphragm supported) plate is considered for the analysis. The core material of the present sandwich plate is fully ceramic. The bottom skin varies from a metal-rich surface to a ceramic-rich surface while the top skin face varies from a ceramicrich surface to a metal-rich surface.

The material properties are  $E_m = 70E_0$  (Aluminium, Al);and  $E_c = 380E_0$  (Alumina, Al2O3) being  $E_0 = 1GPa$ . Poisson's ratio is  $v_m = v_c = v = 0.3$ .

for both aluminum and alumina. The non-dimensional parameter used is

$$\overline{N}_{cr} = \frac{N_{cr}a^2}{100h^2 E_0} \tag{26}$$

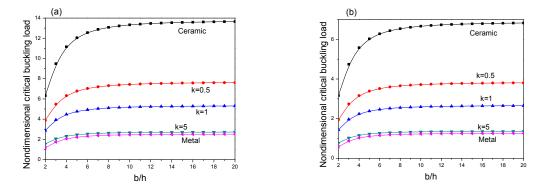




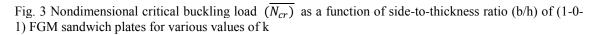
(a) Plate subjected to uniaxial compressive load  $(\gamma = 0)$ 

(b) Plate subjected to biaxial compressive load  $(\gamma = 1)$ 

Fig. 2 Nondimensional critical buckling load( $\overline{N_{cr}}$ ) as a function of side-to-thickness ratio (b/h) of (1-2-1) FGM sandwich plates for various values of k



(a) Plate subjected to uniaxial compressive load (b) Plate subjected to biaxial compressive load  $(\gamma = 0)$   $(\gamma = 1)$ 



Tables 1 and 2 respectively list the nondimensionalized values of uniaxial and biaxial critical buckling loads in an FGM sandwich plate for various values of power law parameter and thickness of the core with respect to face sheets. They are carried out for four types of plates with different values of the power-law index. The present theory with only four unknowns provides similar results to those predicted by the hyperbolic plate theory (HPT) proposed by Mahmoud and Tounsi (2017) with five unknowns also the results are compared with the quasi-3D hyperbolic sine shear deformation theory of Neves *et al.* (2012). In addition, the results of a third-order shear deformation plate theory (TSDPT) (Zenkour, 2005) and a sinusoidal shear deformation plate theory (SSDPT) (Zenkour 2005) are also provided to show the importance of including the thickness-stretching effect according to these tables the critical buckling loads of functionally

muxiui compressi		-			
k	Theory	$\overline{N}_{cr}$			
		1-0-1	2-1-2	1-1-1	1-2-1
0 0.5	TSDPT <sup>(*)</sup>	13.00495	13.00495	13.00495	13.00495
	SSDPT (*)	13.00606	13.00606	13.00606	13.00606
	Neves et al. (2012)	12.95304	12.95304	12.95304	12.95304
	Mahmoud and Tounsi (2017)	12.98429	12.98429	12.98429	12.98429
	Present	13.32807	13.32807	13.32807	13.32807
	TSDPT <sup>(*)</sup>	7.36437	7.94084	8.43645	9.21681
	SSDPT (*)	7.36568	7.94195	8.43712	9.21670
	Neves et al. (2012)	7.16191	7.71617	8.19283	8.94221
	Mahmoud and Tounsi (2017)	7.35541	7.93147	8.42681	9.20640
	Present	7.43811	8.02231	8.53000	9.33621
1	TSDPT <sup>(*)</sup>	5.16713	5.84006	6.46474	7.50656
	SSDPT (*)	5.16846	5.84119	6.46539	7.50629
	Neves et al. (2012)	5.06123	5.71125	6.31501	7.32025
	Mahmoud and Tounsi (2017)	5.16191	5.83465	6.45911	7.49996
	Present	5.19181	5.86778	6.50114	7.56568
5	TSDPT <sup>(*)</sup>	2.65821	3.04257	3.57956	4.73469
	SSDPT (*)	2.66006	3.04406	3.58063	4.73488
	Neves et al. (2012)	2.63658	3.00819	3.53014	4.64707
	Mahmoud and Tounsi (2017)	2.65398	3.04023	3.57873	4.73404
	Present	2.66430	3.04222	3.58076	4.74215
10	TSDPT <sup>(*)</sup>	2.48727	2.74632	3.19471	4.27991
	SSDPT (*)	2.48928	2.74844	3.19456	4.38175
	Neves et al. (2012)	2.47199	2.72089	3.15785	4.20550
	Mahmoud and Tounsi (2017)	2.48217	2.74301	3.19359	4.28002
	Present	2.50219	2.74495	3.19447	4.28329

Table 1 Comparison of nondimensional critical buckling load of square FG sandwich plates subjected to uniaxial compressive load (a/h=10).

(\*) Zenkour (2005)

graded sandwich plate decrease with the increase of the power-law index.

Figures 2 and 3 show the variation of the critical buckling loads of the (1-2-1) and (1-0-1) types of square FG sandwich plates with homogeneous hardcore versus side-to-thickness ratio using the present new simple quasi-3D hyperbolic shear deformation theory. It can be seen that the critical buckling loads become maximum for the ceramic plates and minimum for the metal plates. It is seen that the results increase smoothly as the amount of ceramic in the sandwich plate increases. Also, the buckling load of plate under uniaxial compression is almost the twice of that of the case of the plate under biaxial compression.

For sandwich plate with homogeneous hardcore, It can be also seen, that as the material parameter increases, the critical buckling loads decrease.

Table 2 Comparison of nondimensional critical buckling load of square FG sandwich plates subjected to biaxial compressive load ( $\gamma = 1,h/b=0.1$ )

k	Theory	$\overline{N}_{cr}$			
		1-0-1	2-1-2	1-1-1	1-2-1
	TSDPT <sup>(*)</sup>	6.50248	6.50248	6.50248	6.50248
	SSDPT (*)	6.50303	6.50303	6.50303	6.50303
0	Neves et al. (2012)	6.47652	6.47652	6.47652	6.47652
	Mahmoud and Tounsi (2017)	6.49215	6.49215	6.49215	6.49215
	Present	6.66404	6.66404	6.66404	6.66404
	TSDPT <sup>(*)</sup>	3.68219	3.97042	4.21823	4.60841
	SSDPT (*)	3.68284	3.97097	4.21856	4.60835
0.5	Neves et al. (2012)	3.58096	3.85809	4.09641	4.47110
	Mahmoud and Tounsi (2017)	3.67770	3.96573	4.21340	4.60320
	Present	3.71905	4.01115	4.26500	4.66810
1	TSDPT <sup>(*)</sup>	2.58357	2.92003	3.23237	3.75328
	SSDPT (*)	2.58423	2.92060	3.23270	3.75314
	Neves et al. (2012)	2.53062	2.85563	3.15750	3.66013
	Mahmoud and Tounsi (2017)	2.58096	2.91732	3.22956	3.74998
	Present	2.59590	2.93389	3.25057	3.78284
	TSDPT <sup>(*)</sup>	1.32910	1.52129	1.78978	2.36734
	SSDPT (*)	1.33003	1.52203	1.79032	2.36744
5	Neves et al. (2012)	1.31829	1.50409	1.76507	2.32354
	Mahmoud and Tounsi (2017)	1.32699	1.52012	1.78936	2.36702
	Present	1.33215	1.52111	1.79038	2.37107
10	TSDPT <sup>(*)</sup>	1.24363	1.37316	1.59736	2.13995
	SSDPT (*)	1.24475	1.37422	1.59728	2.19087
	Neves et al. (2012)	1.23599	1.36044	1.57893	2.10275
	Mahmoud and Tounsi (2017)	1.24109	1.37150	1.5968	2.14001
	Present	1.25110	1.37247	1.59724	2.14173

(\*) Zenkour (2005)

### 5. Summary and conclusions

A new quasi-3D hyperbolic plate theory with stretching effect for the buckling analysis of functionally graded sandwich plates is presented in this paper. The main advantage of this approach is that, in addition to incorporating the thickness stretching effect. The equations of motion are obtained by utilizing the principle of virtual work. It is based on the assumption that the transverse displacements consist of bending and shear components. Results indicate that the present approach is able to introduce the thickness stretching effect and providing very accurate results compared with the other existing higher-order plate theories.

#### References

Abdelaziz, H.H., Meziane, M.A.A, Bousahla, A.A., Tounsi, A., Mahmoud, S.R. and Alwabli, A.S. (2017), "An efficient hyperbolic shear deformation theory for bending, buckling and free vibration of FGM sandwich plates with various boundary conditions", Steel Compos. Struct., 25(6), 693-704.

- Abualnour, M., Houari, M.S.A., Tounsi, A., Adda Bedia, E.A. and Mahmoud, S.R. (2018), "A novel quasi-3D trigonometric plate theory for free vibration analysis of advanced composite plates", *Compos. Struct.*, 184, 688-697. https://doi.org/10.1016/j.compstruct.2017.10.047.
- Ahmed, A. (2014), "Post buckling analysis of sandwich beams with functionally graded faces using a consistent higher order theory", *Int. J. Civil, Struct. Envir.*, **4**(2), 59-64.
- Ait Atmane, H., Tounsi, A., Bernard, F. and Mahmoud, S.R. (2015), "A computational shear displacement model for vibrational analysis of functionally graded beams with porosities", *Steel Compos. Struct.*, 19(2), 369-384. https://doi.org/10.12989/scs.2015.19.2.369.
- Ait Atmane, H., Tounsi, A. and Bernard, F. (2017), "Effect of thickness stretching and porosity on mechanical response of a functionally graded beams resting on elastic foundations", *Int. J. Mech. Mater. Des.*, **13**(1), 71-84. https://doi.org/10.1007/s10999-015-9318-x.
- Ait Yahia, S., Ait Atmane, H., Houari, M.S.A. and Tounsi, A. (2015), "Wave propagation in functionally graded plates with porosities using various higher-order shear deformation plate theories", *Struct. Eng. Mech.*, 53(6), 1143-1165. http://dx.doi.org/10.12989/sem.2015.53.6.1143.
- Akavci, S.S. (2016), "Mechanical behavior of functionally graded sandwich plates on elastic foundation", *Compos. Part B*, 96, 136-152. https://doi.org/10.1016/j.compositesb.2016.04.035.
- Akbas, S.D. (2016), "Forced vibration analysis of viscoelastic nanobeams embedded in an elastic medium", Smart Struct. Syst., 18(6), 1125-1143. http://dx.doi.org/10.12989/sss.2016.18.6.1125.
- Aldousari, S.M. (2017), "Bending analysis of different material distributions of functionally graded beam", *Appl. Phys. A*, **123**, 296. https://doi.org/10.1007/s00339-017-0854-0.
- Attia, A., Bousahla, A.A., Tounsi, A., Mahmoud, S.R., Alwabli, A.S. (2018), "A refined four variable plate theory for thermoelastic analysis of FGM plates resting on variable elastic foundations", *Struct. Eng. Mech.*, 65(4), 453-464. https://doi.org/10.12989/sem.2018.65.4.453.
- Avcar, M. (2015), "Effects of rotary inertia shear deformation and non-homogeneity on frequencies of beam", Struct. Eng. Mech., 55, 871-884. http://dx.doi.org/10.12989/sem.2015.55.4.871.
- Avcar, M. (2016), "Effects of material non-homogeneity and two-parameter elastic foundation on fundamental frequency parameters of Timoshenko beams", *Acta Physica Polonica A*, **130**(1), 375-378. https://doi.org/10.12693/APhysPolA.130.375.
- Avcar, M., & Mohammed, W.K.M. (2018), "Free vibration of functionally graded beams resting on Winkler-Pasternak foundation", *Arabian J. Geosciences*, 11(10), 232. https://doi.org/10.1007/s12517-018-3579-2.
- Avcar, M. (2019), "Free vibration of imperfect sigmoid and power law functionally graded beams", Steel Compos. Struct., 30(6), 603-615.
- Bakhadda, B., Bachir Bouiadjra, M., Bourada, F., Bousahla, A.A., Tounsi, A. and Mahmoud, S.R. (2018), "Dynamic and bending analysis of carbon nanotube-reinforced composite plates with elastic foundation", *Wind Struct.*, 27(5), 311-324. https://doi.org/10.12989/was.2018.27.5.311.
- Becheri, T., Amara, K., Bouazza, M. and Benseddiq, N. (2016), "Buckling of symmetrically laminated plates using nth-order shear deformation theory with curvature effects", *Steel Compos. Struct.*, 21(6), 1347-1368. https://doi.org/10.12989/scs.2016.21.6.1347.
- Behravan Rad, A. (2015), "Thermo-elastic analysis of functionally graded circular plates resting on a gradient hybrid foundation", *Appl. Math. Comput.*, **256**, 276-298. https://doi.org/10.1016/j.amc.2015.01.026.
- Belabed, Z., Houari, M.S.A., Tounsi, A., Mahmoud, S.R. and Anwar Bég, O. (2014), "An efficient and simple higher order shear and normal deformation theory for functionally graded material (FGM) plates", *Compos.*, 60, 274-283. https://doi.org/10.1016/j.compositesb.2013.12.057.
- Belabed, Z., Bousahla, A.A., Houari, M.S.A., Tounsi, A. and Mahmoud, S.R. (2018), "A new 3-unknown hyperbolic shear deformation theory for vibration of functionally graded sandwich plate", *Earthq. Struct.*, 14(2), 103-115. https://doi.org/10.12989/eas.2018.14.2.103.
- Beldjelili, Y., Tounsi, A., Mahmoud, S.R. (2016), "Hygro-thermo-mechanical bending of S-FGM plates resting on variable elastic foundations using a four-variable trigonometric plate theory", *Smart Struct. Syst.*, **18**(4), 755-786.

#### Abdelouahed Tounsi et al.

- Bellifa, H., Benrahou, K.H., Hadji,L., Houari, M.S.A. and Tounsi, A. (2016), "Bending and free vibration analysis of functionally graded plates using a simple shear deformation theory and the concept the neutral surface position", J. Braz. Soc. Mech. Sci. Eng., 38(1), 265-275. https://doi.org/10.1007/s40430-015-0354-0.
- Bellifa, H., Bakora, A., Tounsi, A., Bousahla, A.A. and Mahmoud, S.R. (2017), "An efficient and simple four variable refined plate theory for buckling analysis of functionally graded plates", *Steel Compos. Struct.*, 25(3), 257-270.
- Benadouda, M., Ait Atmane, Hassen., Tounsi, A., Bernard, Fabrice. and Mahmoud, S.R. (2017), "An efficient shear deformation theory for wave propagation in functionally graded material beams with porosities" *Earthq. Struct.*, 13(3), 255-265. https://doi.org/10.12989/sem.2016.57.5.837.
- Benahmed, A., Houari, M.S.A., Benyoucef, S., Belakhdar, K. and Tounsi, A. (2017), "A novel quasi-3D hyperbolic shear deformation theory for functionally graded thick rectangular plates on elastic foundation", *Geomech. Eng.*, 12(1), 9-34. https://doi.org/10.12989/gae.2017.12.1.009.
- Benbakhti, A., Bachir Bouiadjra, M., Retiel, N. and Tounsi, A. (2016), "A new five unknown quasi-3D type HSDT for thermomechanical bending analysis of FGM sandwich plates", *Steel Compos. Struct.*, 22(5), 975-999. https://doi.org/10.12989/scs.2016.22.5.975.
- Benchohra, M., Driz, H., Bakora, A., Tounsi, A., Adda Bedia, E.A. and Mahmoud, S.R. (2018), "A new quasi-3D sinusoidal shear deformation theory for functionally graded plates", *Struct. Eng. Mech.*, 65(1), 19-31. https://doi.org/10.12989/sem.2018.65.1.019.
- Bennai, R., Ait Atmane, H. and Tounsi, A. (2015), "A new higher-order shear and normal deformation theory for functionally graded sandwich beams", *Steel Compos. Struct.*, **19**(3), 521-546. https://doi.org/10.12989/scs.2015.19.3.521.
- Bennoun, M., Houari, M.S.A. and Tounsi (2016), "A novel five variable refined plate theory for vibration analysis of functionally graded sandwich plates", *Mech. Adv. Mater. Struct.*, 23(4), 423-431. https://doi.org/10.1080/15376494.2014.984088.
- Benzair, A., Tounsi, A., Besseghier, A., Heireche, H., Moulay, N. and Boumia, L. (2008), "The thermal effect on vibration of single-walled carbon nanotubes using nonlocal Timoshenko beam theory", *J. Phys. D: Appl. Phys.*, **41**, 225404.
- Berrabah, H.M., Tounsi, A., Semmah, A. and Adda Bedia, E.A. (2013), "Comparison of various refined nonlocal beam theories for bending, vibration and buckling analysis of nanobeams", *Struct. Eng. Mech.*, 48(3), 351-365.
- Bhangale, R. K., Ganesan, N. (2006), "Thermoelastic buckling and vibration behavior of a functionally graded sandwich beam with constrained viscoelastic core", J. Sound Vib., 295(12), 294-316. https://doi.org/10.1016/j.jsv.2006.01.026.
- Bouafia, K., Kaci, A., Houari, M.S.A., Benzair, A. and Tounsi, A. (2017), "A nonlocal quasi-3D theory for bending and free flexural vibration behaviors of functionally graded nanobeams", *Smart Struct. Syst.*, 19(2), 115-126.
- Bouazza, M, Lairedj, A, Benseddiq, N. and Khalki, S. (2016), "A refined hyperbolic shear deformation theory for thermal buckling analysis of cross-ply laminated plates", *Mech. Res. Commun.*, 73, 117-126. https://doi.org/10.1016/j.mechrescom.2016.02.015.
- Bouazza, M, Zenkour, A.M. and Benseddiq, N. (2018), "Closed-from solutions for thermal buckling analyses of advanced nanoplates according to a hyperbolic four-variable refined theory with small-scale effects", Acta Mech., 229(5), 2251-2265. https://doi.org/10.1007/s00707-017-2097-8.
- Bouderba, B., Houari, M.S.A. and Tounsi, A. and Mahmoud, S.R. (2016), "Thermal stability of functionally graded sandwich plates using a simple shear deformation theory", *Struct. Eng. Mech., Int. J.*, 58(3), 397-422. https://doi.org/10.12989/sem.2016.58.3.397.
- Bourada, F., Bousahla, A.A., Bourada, M., Azzaz, A., Zinata, A. and Tounsi, A. (2019), "Dynamic investigation of porous functionally graded beam using a sinusoidal shear deformation theory", *Wind Struct.*, 28(1), 19-30.
- Bourada, F., Amara, K., Bousahla, A.A., Tounsi, A. and Mahmoud, S.R. (2018), "A novel refined plate theory for stability analysis of hybrid and symmetric S-FGM plates", *Struct. Eng. Mech.*, **68**(6), 661-675.

- Bourada, M., Kaci, A., Houari, M.S.A. and Tounsi, A. (2015), "A new simple shear and normal deformations theory for functionally graded beams", *Steel Compos. Struct.*, **18**(2), 409-423.
- Bourada, M., Tounsi, A., Houari, M.S.A. and Adda Bedia, E.A. (2012), "A new four-variable refined plate theory for thermal buckling analysis of functionally graded sandwich plates", J. Sandwich Struct. Mater., 14, 5-33. https://doi.org/10.1177/1099636211426386.
- Bui, T.Q., Khosravifard, A., Zhang, C., Hematiyan, M.R. and Golub, MV. (2013), "Dynamic analysis of sandwich beams with functionally graded core using a truly meshfree radial point interpolation method", *Eng. Struct.*, 47, 90-104. https://doi.org/10.1016/j.engstruct.2012.03.041.
- Carrera, E., Brischetto, S., Cinefra, M. and Soave, M. (2011), "Effects of thickness stretching in functionally graded plates and shells", *Compos. Part B Eng.*, 42(2), 123-133. https://doi.org/10.1016/j.compositesb.2010.10.005.
- Chen, C.S., Hsu, C.Y. and Tzou, G.J. (2009), "Vibration and stability of functionally graded plates based on a higher-order deformation theory", *J. Reinf. Plast. Compos.*, **28**(10), 1215-1234. https://doi.org/10.1177/0731684408088884.
- Dash, S., Mehar, K., Sharma, N., Mahapatra, T.R. and Panda, S.K. (2018), "Modal analysis of FG sandwich doubly curved shell structure", *Struct. Eng. Mech.*, 68(6), 721-733. https://doi.org/10.12989/sem.2018.68.6.721.
- Dash, S., Mehar, K., Sharma, N., Mahapatra, T.R. and Panda, S.K. (2019), "Finite element solution of stress and flexural strength of functionally graded doubly curved sandwich shell panel", *Earthq. Struct.*, 16(1), 55-67.
- Dellal, F. and Erdogan, F. (1983), "The crack problem for a non-homogeneous plane", ASME J. Applied Mechanics, 50, 609. https://doi.org/10.1115/1.3167098.
- Draiche, K., Tounsi, A. and Mahmoud, S.R. (2016), "A refined theory with stretching effect for the flexure analysis of laminated composite plates", *Geomech. Eng.*, 11(5), 671-690.
- Faleh, N.M., Ahmed, R.A., Fenjan, R.M. (2018), "On vibrations of porous FG nanoshells", J. Eng. Sci., 133, 1-14. https://doi.org/10.1016/j.ijengsci.2018.08.007.
- Hamidi, A., Houari, M.S.A., Mahmoud, S.R. and Tounsi, A. (2015), "A sinusoidal plate theory with 5unknowns and stretching effect for thermomechanical bending of functionally graded sandwich plates", *Steel Compos. Struct.*, 18(1), 235-253.
- Hebali, H., Tounsi, A., Houari, M.S.A., Bessaim, A. and Adda Bedia, E.A. (2014), "A new quasi-3D hyperbolic shear deformation theory for the static and free vibration analysis of functionally graded plates", ASCE J. Eng. Mech., 140(2), 374-383.
- Houari, M.S.A., Tounsi, A., Bessaim, A. and Mahmoud, S.R. (2016), "A new simple three-unknown sinusoidal shear deformation theory for functionally graded plates", *Steel Compos. Struct.*, 22(2), 257-276.
- Karami, B., Janghorban, M., Shahsavari, D. and Tounsi, A. (2018), "A size-dependent quasi-3D model for wave dispersion analysis of FG nanoplates", *Steel Compos. Struct.*, 28(1), 99-110.
- Kar, V.R. and Panda, S.K. (2015), "Nonlinear flexural vibration of shear deformable functionally graded spherical shell panel", *Steel Compos. Struct.*, **18**(3), 693-709.
- Kar, V.R. and Panda, S.K. (2016), "Post-buckling behaviour of shear deformable functionally graded curved shell panel under edge compression", J. Mech. Sci., 115, 318-324. https://doi.org/10.1016/j.ijmecsci.2016.07.014.
- Kar, V.R. and Panda, S.K. and Mahapatra, T.R. (2016), "Thermal buckling behaviour of shear deformable functionally graded single/doubly curved shell panel with TD and TID properties", *Adv. Mater. Res.*, 5(4), 205-221.
- Kar, V.R., Mahapatra, T.R. and Panda, S.K. (2017), "Effect of different temperature load on thermal postbuckling behaviour of functionally graded shallow curved shell panels", *Compos. Struct.*, 160, 1236-1247. https://doi.org/10.1016/j.compstruct.2016.10.125.
- Kar, V.R. and Panda, S.K. (2017), "Postbuckling analysis of shear deformable FG shallow spherical shell panel under nonuniform thermal environment", J. Therm. Stress, 40(1), 25-39. https://doi.org/10.1080/01495739.2016.1207118.

- Katariya, P.V. and Panda, S.K. (2016), "Thermal buckling and vibration analysis of laminated composite curved shell panel", *Aircraft Eng. Aerosp. Technol.*, **88**(1), 97-107.
- Katariya, P.V., Panda, S.K., Hirwani, C.K., Mehar, K. and Thakare, O. (2017a), "Enhancement of thermal buckling strength of laminated sandwich composite panel structure embedded with shape memory alloy fibre", *Smart Struct. Syst.*, 20(5), 595-605.
- Katariya, P.V. Panda, S.K. and Mahapatra, T.R. (2017b), "Nonlinear thermal buckling behaviour of laminated composite panel structure including the stretching effect and higher-order finite element", Adv. Mater. Res., 6(4), 349-361.
- Katariya, P.V., Das, A. and Panda, S.K. (2018), "Buckling analysis of SMA bonded sandwich structure using FEM", *IOP Conference Series*, 338(1), 012035.
- Khiloun, M., Bousahla, A.A., Kaci, A., Bessaim, A., Tounsi, A. and Mahmoud, S.R. (2019), "Analytical modeling of bending and vibration of thick advanced composite plates using a four-variable quasi 3D HSDT", Eng. with Comput., 1-15. https://doi.org/10.1007/s00366-019-00732-1.
- Kolahchi, R., Bidgoli, A.M.M. and Heydari, M.M. (2015), "Size-dependent bending analysis of FGM nanosinusoidal plates resting on orthotropic elastic medium", *Struct. Eng. Mech.*, 55(5), 1001-1014. http://dx.doi.org/10.12989/sem.2015.55.5.1001.
- Larbi Chaht, F., Kaci, A., Houari, M.S.A., Tounsi, A., Anwar Bég, O. and Mahmoud, S.R. (2015), "Bending and buckling analyses of functionally graded material (FGM) size-dependent nanoscale beams including the thickness stretching effect", *Steel Compos. Struct.*, 18(2), 425-442.
- Mahmoud, S.R. and Tounsi, A. (2017), "A new shear deformation plate theory with stretching effect for buckling analysis of functionally graded sandwich plates", *Steel Compos. Struct.*, 24(5), 569-578.
- Matsunaga, H. (2008), "Free vibration and stability of functionally graded plates according to a 2-D higherorder deformation theory", *Compos. Struct.*, 82(4), 499-512. https://doi.org/10.1016/j.compstruct.2007.01.030.
- Mehar, K., Panda, S.K. and Mahapatra, T.R. (2017), "Thermoelastic nonlinear frequency analysis of CNT reinforced functionally graded sandwich structure", *European J. Mech. A/Solids*, 65, 384-396. https://doi.org/10.1016/j.euromechsol.2017.05.005.
- Mehar, K. and Panda, S.K. (2018), "Thermal free vibration behavior of FG-CNT reinforced sandwich curved panel using finite element method", *Polym. Compos.*, 39(8), 2751-2764. https://doi.org/10.1002/pc.24266.
- Mehar, K., Panda, S.K., Devarajan, Y. and Choubey, G. (2019), "Numerical buckling analysis of graded CNT-reinforced composite sandwich shell structure under thermal loading", *Compos. Struct.*, 216, 406-414. https://doi.org/10.1016/j.compstruct.2019.03.002.
- Mouli, B.C., Ramji, K, Kar, V.R., Panda, S.K., Lalepalli, A.K. and Pandey, H.K. (2018), "Numerical study of temperature dependent eigenfrequency responses of tilted functionally graded shallow shell structures", *Struct. Eng. Mech.*, 68(5), 527-536.
- Neves, A.M.A., Ferreira, A.J.M., Carrera E., Cinefra M., Jorge R.M.N. and Soares C.M.M. (2012), "Buckling analysis of sandwich plates with functionally graded skins using a new quasi-3D hyperbolic sine shear deformation theory and collocation with radial basis functions", *ZAMM*, **92**(9), 749-766. https://doi.org/10.1002/zamm.201100186.
- Panda, S.K. and Katariya, P.V. (2015), "Stability and free vibration behaviour of laminated composite panels under thermo-mechanical loading", J. Appl. Comput. Math., 1(3), 475-490. https://doi.org/10.1007/s40819-015-0035-9.
- Reddy, J.N. (2000), "Analysis of functionally graded plates", Int. J. Numer. Meth. Eng., 47(1-3), 663-684.
- Reddy, J.N. (2011), "A general nonlinear third-order theory of functionally graded plates", Int. J. Aerosp. Lightw. Struct., 1(1), 1-21. http://dx.doi.org/10.3850/S201042861100002X.
- Sekkal, M., Fahsi, B., Tounsi, A. and Mahmoud, S.R. (2017), "A new quasi-3D HSDT for buckling and vibration of FG plate", *Struct. Eng. Mech.*, 64(6), 737-749.
- Semmah, A, Tounsi, A., Zidour, M., Heireche, H. and Naceri, M. (2014), "Effect of chirality on critical buckling temperature of a zigzag single-walled carbon nanotubes using nonlocal continuum theory", *Full.*, *Nanotub. Carbon Nanostr.*, 23, 518-522. https://doi.org/10.1080/1536383X.2012.749457.
- Shahsavari, D., Shahsavarib, M., Li, L. and Karami, B. (2018), "A novel quasi-3D hyperbolic theory for free

vibration of FG plates with porosities resting on Winkler/Pasternak/Kerr foundation", *Aerosp. Sci. Technol.*, **72**, 134-149. https://doi.org/10.1016/j.ast.2017.11.004.

- Sharma, N., Mahapatra, T.R., Panda, S.K. and Mehar, K. (2018), "Evaluation of vibroacoustic responses of laminated composite sandwich structure using higher-order finite-boundary element model", *Steel Compos. Struct.*, 28(5), 629-639.
- Sobhy, M. (2013), "Buckling and free vibration of exponentially graded sandwich plates resting on elastic foundations under various boundary conditions", *Compos. Struct.*, 99, 76-87. https://doi.org/10.1016/j.compstruct.2012.11.018.
- Swaminathan, K. and Naveenkumar, D.T. (2014), "Higher order refined computational models for the stability analysis of FGM plates: Analytical solutions", *Eur. J. Mech. A/Solid.*, **47**, 349-361. https://doi.org/10.1016/j.euromechsol.2014.06.003.
- Xiang, S., Jin, Y.X., Bi, Z.Y., Jiang, S.X. and Yang, M.S. (2011), "A n-order shear deformation theory for free vibration of functionally graded and composite sandwich plates", *Compos. Struct.*, 93(11), 2826-2832. https://doi.org/10.1016/j.compstruct.2011.05.022.
- Zaoui, F.Z., Ouinas, D. and Tounsi, A. (2019), "New 2D and quasi-3D shear deformation theories for free vibration of functionally graded plates on elastic foundations", *Compos. Part B*, **159**, 231-247. https://doi.org/10.1016/j.compositesb.2018.09.051.
- Zenkour, M. (2005), "A comprehensive analysis of functionally graded sandwich plates: Part 2 Buckling and free vibration", *Solids Struct.*, 42, 5243-5258. https://doi.org/10.1016/j.ijsolstr.2005.02.016.
- Zenkour, A.M. and Sobhy, M. (2010), "Thermal buckling of various types of FGM sandwich plates", *Compos. Struct.*, **93**, 93-102. https://doi.org/10.1016/j.compstruct.2010.06.012.
- Zenkour, A.M., Allam, M.N.M. and Sobhy, M. (2010), "Bending analysis of FG visco-elastic sandwich beams with elastic cores resting on Pasternak's elastic foundations", *Acta Mech.*, **212**, 233-252. https://doi.org/10.1007/s00707-009-0252-6.